

#### **TECHNICAL DATA**

- Width: 7 1/8 in
- Height: 8 1/2 in
- Depth: 12 1/8 in
- Net Weight: 7 lbs

#### **INCLUDED**

- 1x **USB-C** charging cable
- 1 strip LED light with 5 levels of illumination
- 1x **spare** white Marker
- Operating Instructions



Scan Here For More



IML0194XXXX



#### **ILCO ROCKY MOUNT**

400 Jefferys Rd. Rocky Mount, NC 27804 Phone: 252-446-6869 Fax: 252-446-4702 Email: silca@silca.it www.ilco.us

## SPAIN SILCA KEY SYSTEMS S.A.

Avinguda Conflent, 52 Nave 7 08915 BADALONA Phone: +34 93 4981400 E-mail: silca@silca.es www.silca.es

#### **GERMANY** SILCA GmbH

Siemensstrasse, 33 42551 VELBERT Phone: +49 2051 2710 Fax +49 2051 271172 E-mail: info@silca.de www.silca.de

#### **BENELUX** H. CILLEKENS & B.V.

Metaalweg, 4 6045 JB ROERMOND Phone: +31 475 325147 Fax +31 475 323640 E-mail: info@hcillekens.nl www.hcillekens.nl

## FRANCE SILCA S.A.S

12, Rue de Rouen Z.I. Limay-Porcheville 78440 PORCHEVILLE Phone: +33 1 30983500 Fax +33 1 30983501 E-mail: info@silca.fr www.silca.fr

## UNITED KINGDOM SILCA LTD. & ADVANCED DIAGNOSTICS Ltd.

www.silcaltd.co.uk

Eastboro Fields Hemdale Business Park CV11 6GL Nuneaton Phone: +44 1293 531134 E-mail: sales@advanced-diagnostics.com E-mail: sales@silcaltd.co.uk www.advanced-diagnostics.com









Pro



Best Fit

ASS155R

RU25R

ASS122R

Blade Length:31.20 mm

**Articles Matching** 

3 results found Show More V





# **PROFILE** Reader

The Profile Reader is a tool that helps speed up the key duplication process by resolving the key cutter's biggest problem -identifying the correct key blank to use.

By combining artificial intelligence, advanced algorithms, the Profile Reader suggests the best matching Ilco reference to use for creating a

### **WIDE KEY COVERAGE**

The Profile Reader identifies the vast majority of residential flat keys available on the market.

#### **SPEEDS THE KEY DUPLICATION SERVICE**

Fast selection of the right key blank for whoever is dealing with the customer. An ideal tool for new or inexperienced key-cutters.

#### **GUIDED PROCESS**

The Profile Reader app guides you step-by-step through the key identification process with immediate feedback on the accuracy of the photo to speed the result. A tutorial video embedded in the app further supports the process

## THE ESSENTIAL PARTNER FOR KEY **IDENTIFICATION**

duplicate key.

#### **ARTIFICIAL** INTELLIGENCE-DRIVEN

Thanks to artificial intelligence, the Profile Reader is constantly evolving and learning new profiles to become faster in the key recognition process.

#### **INTEGRATED WITH THE MYKEYS PRO ECOSYSTEM**

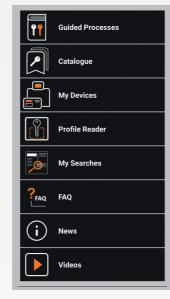
Select the reference proposed by the Profile Reader to access the complete key details in MYKEYS Pro catalog. You could even see the hook position and stock availability. In MYKEYS Pro you will also find comparative key references.

#### **FLEXIBLE SUBSCRIPTION OPTIONS**

Various options are available to subscribe to the unique Profile Reader service. Visit www.mykeyspro.com/Plans and Pricing or ask your sales representative for details.

#### A FEW SIMPLE STEPS CAN LEAD YOU QUICKLY TO THE RIGHT ILCO KEY BLANK

Profile Reader

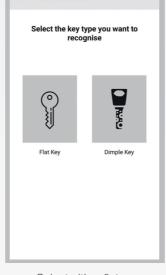


Open Profile Reader from the MYKEYS Pro app

Articles Matching

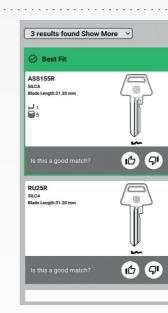
Artificial intelligence is used

to identify the key



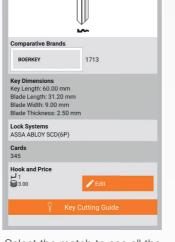
Select either flat or dimple key





Profile Reader suggests the best matching profile





Select the match to see all the key details in MYKEYS Pro





By combining Artificial Intelligence and Advanced Algorithms the Profile Reader suggests the best matching reference to use for creating a duplicate key.





Take 4 photos - 2 photos for each side of the key





## **PROFILE Reader** Whilst the Profile Reader works great in stand-alone, using the LUMI Profile Reader makes it faster and easier to get the best results. The Lumi optimizes the lighting and background conditions to help make

more accurate photos. A special white marker has guides to help in the positioning and dimensioning of the key to achieve more precise



Profile Reader app to take successful photos.

#### **KEY PHOTO GUIDE**

The white marker guides key positioning and provides the perfect background for the photo. A spare second marker is revealed by unfastening the 4 corner screws.

#### **READY TO USE**

The Lumi Profile Reader is made from durable, solid steel and is supplied with the LED light and white marker photo guide already fitted.



With just a little practice you will quickly become proficient at iden-tifying keys with the Lumi Profile Reader. Try it first with familiar keys.

#### **OPTIMIZED LIGHTING**

The LED light ensures the key is illuminated in the best way for the photo. Thanks to the motion sensor, once switched on, a swipe of the hand is sufficient to activate the light. The LED is rechargeable using the USB-C cable provided. The light strip is magnetic and can be easily detached and reattached as needed.





16 QI

16 QI

